

Hang Seng Investment Index Funds Series Hang Seng China Enterprises Index ETF April 2023

IMPORTANT RISK WARNINGS / FUND INFORMATION FOR HONG KONG INVESTORS

- With effect from 5 March 2018, Hang Seng H-Share Index ETF is renamed as Hang Seng China Enterprises Index ETF.
- Hang Seng China Enterprises Index ETF (the "HSCEI ETF") is an index-tracking fund which aims to match, before expenses, as closely as practicable the performance of the Hang Seng China Enterprises Index (the "Index"). The HSCEI ETF invests primarily in the constituent stocks of the Index.
- The HSCEI ETF is different from a typical unit trust as it is listed on The Stock Exchange of Hong Kong Limited, and like other listed stocks, carry similar risks such as liquidity risk and risk of trading suspension. The market price per Unit could be significantly higher or lower than its Net Asset Value per Unit due to market demand and supply, liquidity and scale of trading spread in the secondary market and will fluctuate during the trading day.
- The HSCEI ETF is subject to tracking error risk, passive investment risk, risk of concentration of investments in a single market/several constituent stocks of the Index and risks associated with investments in mainland China (an emerging market).
- The HSCEI ETF is also subject to dual counter risk, RMB currency and conversion risks, reliance on market maker risk and reliance on the same group risk.
- The Manager may, at its discretion, pay dividend out of capital. The Manager may also, at its discretion, pay dividend out of gross income while all or part of the fees and expenses of the HSCEI ETF are charged to/paid out of the capital of the HSCEI ETF, resulting in an increase in distributable income for the payment of dividends by the HSCEI ETF and therefore, the HSCEI ETF may effectively pay dividend out of capital. Payment of dividends out of capital or effectively out of capital amounts to a return or withdrawal of part of an investor's original investment or from any capital gains attributable to that original investment. Any distributions involving payment of dividends out of the Capital of the HSCEI ETF may result in an immediate reduction of the Net Asset Value per Unit of the HSCEI ETF.
- · Investment involves risks and investors may lose substantial part of their investment in the HSCEI ETF.
- Investors should not only base on this material alone to make investment decisions, but should read the HSCEI ETF's offering documents (including the full text of the risk factors stated therein) in detail.

Investment Objective

HSCEI ETF is an index-tracking fund that seeks to provide investment returns for investors that match the performance of the Index as closely as practicable.

Cumulative Performance

	3M	6M	1Y	3Y	5Y	Since Launch
HKD Counter	-9.81%	35.37%	-5.57%	-27.96%	-37.93%	180.78%
Index	-9.68%	35.84%	-5.05%	-26.69%	-35.93%	221.85%

Calendar Year Performance

	YTD	2022	2021	2020	2019	2018
HKD Counter	-0.18%	-16.34%	-21.81%	-1.04%	13.30%	-10.93%
Index	0.02%	-15.87%	-21.41%	-0.33%	14.13%	-10.29%

Performance Chart



HSCEI ETF: NAV to NAV basis, total return with dividend (if any) reinvested. (Source: NAV is provided by HSBC Institutional Trust Services (Asia) Limited. The performance information of the HSCEI ETF is provided by the Manager.) Please note that the Units of the HSCEI ETF currently available are income units only. The performance information presented is calculated based on the assumption that there were no distributions to Unitholders, and is for reference only. To achieve comparability among funds' performance presentations in the market for investors, the Manager is to change the methodology used to calculate portfolio and composite returns with effective from 1 September 2022 onward. The change is the total return with dividend reinvested at ex-dividend date instead of payment date. Performance data published prior to 1 September 2022 is incomparable with the performance calculated by the new calculation methodology.

Index: Hang Seng China Enterprise Index, total return with dividend reinvested, net of PRC withholding tax. Source: Hang Seng Indexes Company Limited.

The performance figures show by how much the Fund increased or decreased in value during the period being shown. Performance data has been calculated in HKD including ongoing charges and excluding your trading costs on SEHK.

Past performance information is not indicative of future performance. Investors may not get back the full amount invested.

Key Facts

Rey I acts			
Exchange Listing	The Stock Exchange of Hong Kong – Main Board		
Launch Date	19 November 2003 [^]		
Listing Date	10 December 2003 [^]		
Tracked Index	Hang Seng China Enterprises Index		
Base Currency	HKD		
Fund Manager	Hang Seng Investment Management Limited		
Trustee Name	HSBC Institutional Trust Services (Asia) Limited		
In-kind/Cash Creation or Redemption	Minimum 100,000 Units (or multiples thereof) through Participating Dealers Only		
Net Asset Value (NAV)	HKD 67.67 per unit		
Total Asset Value	HKD 28,716.01 million		
Issued Units	424,342,491		
Number of Stocks held	50		
Management Fee	0.55% (p.a.)		
Trustee Fee	0.0475% p.a.		

[^] Dates refer to HKD counter's listing date and launch date

For all fees and charges, please Please refer to the "CHARGES AND EXPENSES" section in th Offering Document for details.

Top Holdings

Top Holdings	
Tencent Holdings Ltd	7.93%
Meituan	7.92%
China Construction Bank Corp	7.65%
Alibaba Group Holding Ltd	7.61%
China Mobile Ltd	5.59%
Ping An Insurance Group	4.83%
Industrial & Commercial Bank of China	4.19%
Bank of China Ltd	3.35%
JD.com Inc	3.18%
BYD Co Ltd	3.14%

^{*} With effect from 1 May 2019, the Trustee has been changed from HSBC Provident Fund Trustee (Hong Kong) Limited to HSBC Institutional Trust Services (Asia) Limited.



Hang Seng China Enterprises Index ETF

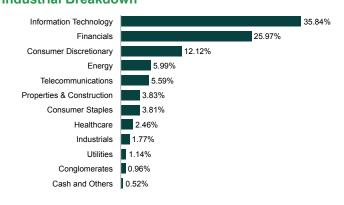
April 2023

Trading Information

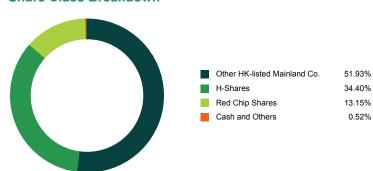
Counter	Board Lot Size	Trading Currency	ISIN	Bloomberg Code	Stock Code
HKD Counter	200	HKD	HK2828013055	2828 HK	2828
RMB Counter	200	RMB	HK0000251360	82828 HK	82828

This is an eligible ETF in Stock Connect for Southbound trading (HKD counter only). Mainland China investors should check with brokers for more information.

Industrial Breakdown



Share Class Breakdown



Hang Seng China Enterprises Index ETF

April 2023

List Of Participating Dealers+

ABN AMRO Clearing Hong Kong Limited
Barclays Bank PLC
BNP Paribas
BOCI Securities Limited
China Merchants Securities (HK) Co., Ltd.
Citigroup Global Markets Asia Limited
Credit Suisse Securities (Hong Kong) Limited
Daiwa Capital Markets Hong Kong Limited
DBS Vickers (Hong Kong) Limited
Goldman Sachs (Asia) Securities Limited
Haitong International Securities Company Limited

Hang Seng Securities Limited
HSBC Broking Securities (Hong Kong) Limited
J.P. Morgan Broking (Hong Kong) Limited
Korea Investment & Securities Asia Limited
Merrill Lynch Far East Limited
Mirae Asset Securities (HK) Limited
Morgan Stanley Hong Kong Securities Limited
NH Investment & Securities (H.K.) Limited
Nomura International (Hong Kong) Limited
Phillip Securities (HOng Kong) Limited
SG Securities (HK) Limited
The Hongkong and Shanghai Banking Corporation Limited
UBS Securities Hong Kong Limited

List Of Market Makers+

HKD Counter

Barclavs Bank PLC

BNP Paribas Securities (Asia) Ltd.

Citigroup Global Markets Asia Limited

CLSA Limited

Eclipse Options (HK) Limited

Flow Traders Hong Kong Limited

HSBC Securities Brokers (Asia) Limited IMC Asia Pacific Ltd.

IIVIC Asia Facilic Liu.

Interactive Brokers Hong Kong Limited

Jane Street Asia Trading Limited
Jump Trading Hong Kong Limited

Jump Trading Hong Kong Limite

Jump Trading Pacific Pte. Ltd.

Korea Investment & Securities Asia Limited

Mirae Asset Securities (HK) Limited

Optiver Trading Hong Kong Ltd.

Phillip Securities (HK) Ltd.

Phillip Securities Pte Ltd.

SG Securities (HK) Ltd.
T G Securities Limited

Tower Research Capital (Singapore) Pte. Ltd.

UTR8 AP Limited

Vivienne Court Trading Pty. Ltd.

Yue Kun Research Limited

RMB Counter

BNP Paribas Securities (Asia) Ltd. Flow Traders Hong Kong Limited Jane Street Asia Trading Limited Vivienne Court Trading Pty. Ltd.

Distribution Information Intended Frequency Record Date Amount / Share HKD Counter Semi-annually (if any) 20 Sep 2022 HKD 0.9 RMB Counter Semi-annually (if any) 20 Sep 2022 HKD 0.9

With effect from 29 May 2017, the Manager intends to make declaration of distribution in June and September (instead of June and November) of each year. A positive distribution yield does not imply a positive return.

Dividend Policy. Semi-annual cash dividends (if any) at the discretion of the Manager, which are expected to be in respect of the first half and the second half of each calendar year respectively. The Manager currently intends to make declaration of dividend in June and September of each year. Each Unitholder will receive dividends in HKD only (whether holding HKD traded Units or RMB traded Units). There is no guarantee of regular distribution of dividends and if dividend is paid the amount being distributed. The Manager may, at its discretion, pay dividend out of capital. The Manager may also, at its discretion, pay dividend out of gross income while all or part of the fees and expenses of the HSCEI ETF are charged to/paid out of the capital of the HSCEI ETF, resulting in an increase in distributable income for the payment of dividends by the HSCEI ETF and therefore, the HSCEI ETF may effectively pay dividend out of capital. Payment of dividends out of capital or effectively out of capital amounts to a return or withdrawal of part of an investment or from any capital gains attributable to that original investment. Any distributions of dividends involving payment of dividends out of capital or effectively out of capital may result in an immediate reduction of the Net Asset Value per Unit.

For full distribution history record, please refer to our website www.hangsenginvestment.com * .

Volatility

	1Y	3Y
Standard Deviation	43.34	27.49
Sharpe Ratio	0.00	-0.30

HKD Counter

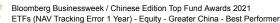
Source: Morningstar Asia Limited

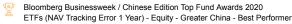
Fund Literature



Download the offering documents here

Awards





BENCHMARK Fund of the Year Awards 2020
Top ESG Performance Awards - BEST-IN-CLASS - China Equity
Top Global Compact Performance Awards - BEST-IN-CLASS - China Equity
Significant Improvement Awards - ESG - BEST-IN-CLASS - China Equity

Bloomberg Businessweek / Chinese Edition Top Fund Awards 2018 ETFs (NAV Total Return 1 Year) - Equity - Greater China - Outstanding Performer

Note:

- The Bloomberg Businessweek Top Fund Awards 2020 2021 are issued by Bloomberg Businessweek/Chinese Edition, reflecting performance of the past one year period as at 30 September of the respective year.
- The Bloomberg Businessweek Top Fund Awards 2019 2020 are issued by Bloomberg Businessweek/Chinese Edition, reflecting performance of the past one year period as at 30 September of the respective year.
- BENCHMARK Fund of the Year Awards 2020 are issued by BENCHMARK, reflecting performance of the past one year period as at 30 September of the respective year.
- The Bloomberg Businessweek Top Fund Awards 2017 2018 are issued by Bloomberg Businessweek/Chinese Edition, reflecting performance of the past one year period as at 30 September of the respective year.

(Source: Hang Seng Investment Management Limited / HSBC Institutional Trust Services (Asia) Limited/Morningstar Asia Limited. All information as at 28 Apr 2023.)

Please read the disclaimer in relation to the Index in the HSCEI ETF's Hong Kong Offering Document. The HSCEI ETF has been authorized by the Securities and Futures Commission in Hong Kong ("SFC"). (SFC authorisation is not a recommendation or endorsement of the HSCEI ETF nor does it guarantee the commercial merits of the HSCEI ETF or its performance. It does not mean the HSCEI ETF is suitable for all investors nor is it an endorsement of its suitability for any particular investor or class of investors.) Certain information contained in this factsheet is obtained and prepared from sources which Hang Seng Investment Management Limited ("HSVM") reasonably believes to be reliable. For information sourced externally (as disclosed), HSVM has reasonable belief that such information is accurate and complete. This factsheet is for your information and reference only, and does not constitute any offer, solicitation or recommendation to buy or sell Units in the HSCEI ETF. Investors should note that investment involves risks and not all investment risks are predictable. Prices of fund units may go up as well as down and past performance information presented is not indicative of future performance. Before making any investment decisions, investors should read the Hong Kong Offering Document of the HSCEI ETF (including the full text of the risk factors stated therein (such as the arrangement in the event that the HSCEI ETF is delisted)) in detail and obtain appropriate professional advice where necessary. This factsheet has not been reviewed by the SFC.

^{*} Please visit www.hangsenginvestment.com* for the latest list.

^{*} Please visit www.hangsenginvestment.com* for the latest list.